

Rhino-Rack Foxwing Front Edge Zippered Insert (31124)

Important:

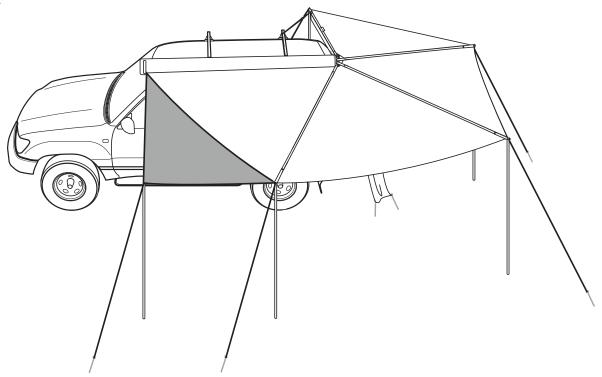
Please read these instructions carefully prior to installation.

Please refer to your fitting instruction to ensure that the roof racks are installed in the correct locations.

Check the contents of kit before commencing fitment and report any discrepancies.

Place these instructions in the vehicle's glove box after installation is complete.

Layout



Important Information

Recommendations

It is essential that all bolt connections be checked after driving a short distance when you first install your Rhino FOXWING Awning. Bolt connections should be checked again at regular intervals (probably once a week is enough, depending on road conditions, usage, loads and distances travelled). You should also check the roof bars each time they are refitted.

Use only non-stretch fastening ropes or straps.

Please remove FOXWING Awning and crossbars when putting vehicle through an automatic car wash.

Load Ratings

With the addition of the FOXWING Awning, the load capacity of your crossbars will have to be adjusted accordingly. The FOXWING Awning and 2 crossbars weigh approximately 19kg. When roof racks are to be used in off-road conditions, please build a safety factor of 1.5 into this load limit. Although the roof racks are tested and approved to AS1235-2000, Australian road conditions can be much more rigorous.

Note for Dealers and Fitters

It is your responsibility to ensure that this fitting instruction is given to the end user or client.

Rhino-Rack

3 Pike Street, Rydalmere,

NSW 2116, Australia.

(Ph) (02) 9638 4744

(Fax) (02) 9638 4822

Document No: R469

Prepared By: Kayle Everett

Authorised By: Chris Murty Issue Date: 26/03/2015

These instructions remain the property of Rhino-Rack Australia Pty Ltd and may not be used or changed for any other purpose than intended.

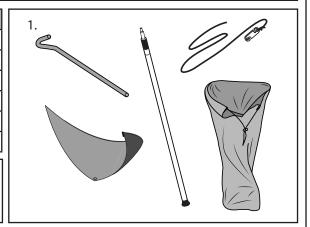
Issue No: 01



Rhino-Rack Foxwing Front Edge Zippered Insert (31124)

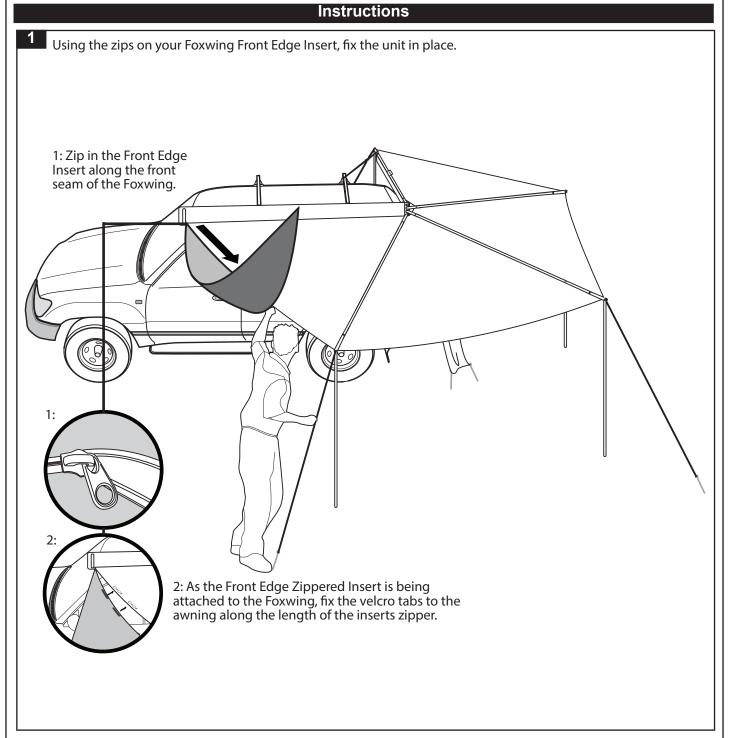
Parts List

Item	Component Name	Qty	Part
1	Front Edge FOXWING Zippered Insert	1	-
2	Metal Peg	1	C909
3	Telescopic Support Pole	1	31106
4	Guy Rope	1	C910
5	Bag	1	-
6	Fitting Instruction	1	R469



Tools Required:

Mallet





Rhino-Rack Foxwing Front Edge Zippered Insert (31124)

